



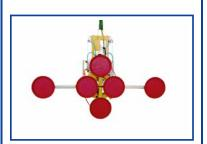
Vacuum Lifter 7025-MD2-4

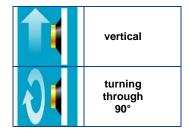
Single circuit Vacuum Lifting **Device according to EN** 13155











Description

- 1 circuit vacuum system
- the vacuum circuit has a vacuum tank with nonreturn valve, vacuum switch and control vacuum meter
- completely closed vacuum circuit prevents loss of vacuum at compressed air failure
- power failure monitoring system
- acoustic signal reports insufficient vacuum/drop in air pressure
- Basic expansion level: Single-row layout of the suction cups, this can be extended quickly and easily using 2 extension sets
- stepless turning through 90° with pneumatic cylinder
- holder for crane switch
- height-adjustable guide handle

Vacuum generation

- via built-in suction jet (Venturi) for operation at least 6 bars compressed air are necessary
- optional air pressure switching
- optional quick-release function

Operation


Load capacity:

ON/OFF directly at the device SUCTION via a touch valve **RELEASE** via two touch valves **TURNING** via two touch valves

Suspension: crane eye at the carrying frame 200 kg until 400 kg / 250 kg until 500 kg

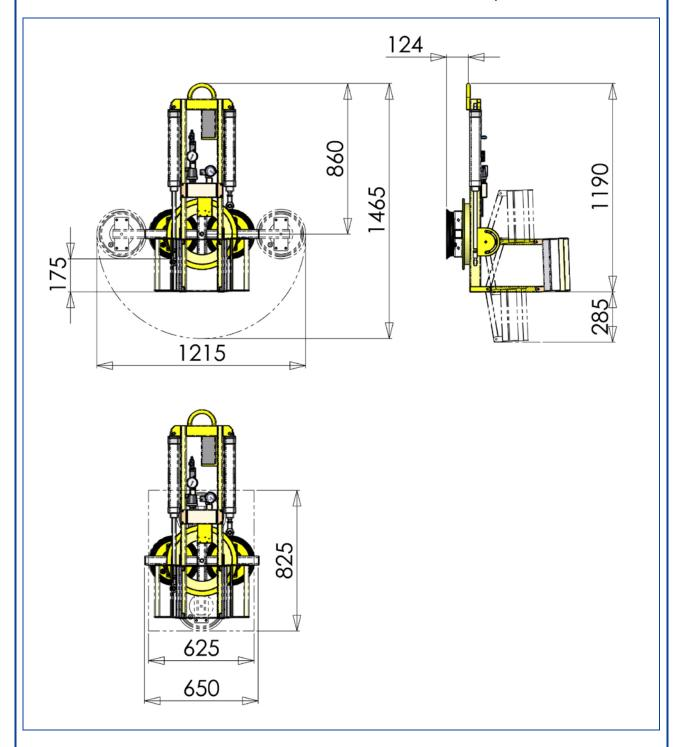
Colour: yellow / partly zinked

suitable for lifting							
material properties	gas-tight	gas-tight					
surface	smooth	smooth					
e.g.		glass panes, sealed units, window and curtain walling elements, plastic and ceramic plates, coated boards				ic and	
suction cup type		488-K			388		
diameter							
in action approx. n	nm	350			300		
quality of suction cups	up to 80° C	rubber red abrasion possible up to 80° C heat resistant from 3 mm glass thickness			black rubber abrasion possible up to 80° C heat resistant from 4 mm glass thickness		
number of suction cups	2	4	6	2	4	6	
number of extensions	0	2	4	0	4	6	
safe working load on smooth and clean surface at 60 % vacuum in-company	kg 250	500	500	200	400	400	
outer distance of the suction cups		740 x 980	1990 x 980	650 x 300	650 x 830	1220 x 830	
dead weight approx.		7 40 X 300	76	53	030 X 030	72	
air pressure connection	kg 55	9 mm					
Item No.: 7025-MD2-4		488			388		
Accessories on request							
Item No.: OPT-DLSpar	· ·	air pressure saving switching – saves approx. 50% of the air pressure consumption					
Item No.: OPT-SLF		quick-release function – with full pressure supply					
Item No.: OPT-WG-Me	optical warr	optical warning device instead of an acoustic warning device					
Item No.: OPT-388TR	device equi	device equipped with : mark-free suction cups for coated glass					
Item No.: OPT-388K	device equi	pped with : soft	er suction cup	for thinner gla	SS		

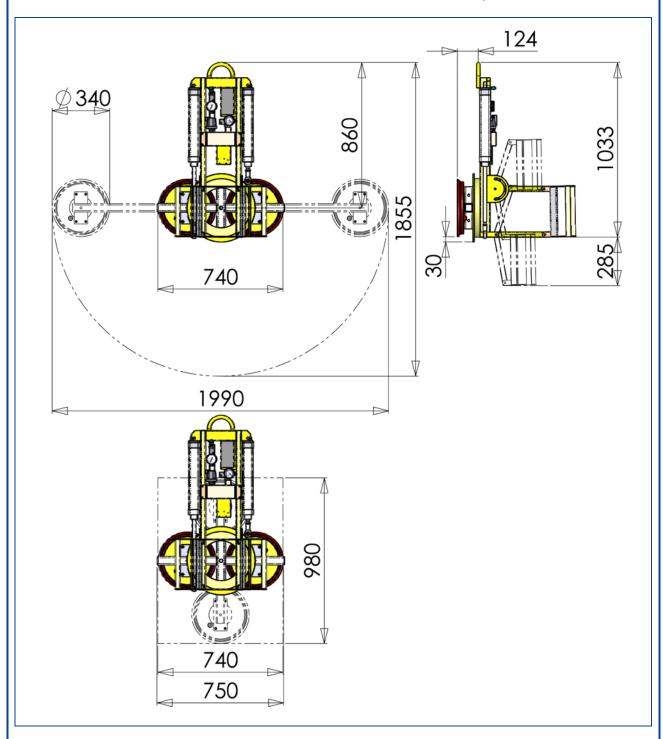




Vakuum Lifter 7025-MD2-4 with suction cup 388

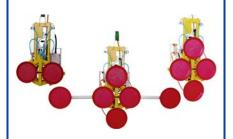


Vacuum Lifter 7025-MD2/E with suction cups 488



Telefax:







Do you want to learn more?

Use the QR code to view the video and to learn more about the device.

Or click on the picture.

Vacuum lifter 7025-MD2-4 in a functional test.

